



### DISCLAIMER

#### Please read the information below carefully

This presentation (the 'Presentation') was prepared by Arctic Paper SA (the 'Company') for information purposes only for use by investors, banks and the Company's customers as well as market analysts, and under no circumstances may it be treated as a part of an invitation or offer to purchase securities, an invitation to make investments or conduct transactions regarding securities. an inducement to make purchase offers or a recommendation to conclude any transactions, in particular transactions regarding the Company's securities.

The information contained in the Presentation was taken from publicly available sources which the Company believes to be reliable. However, the Company cannot guarantee its reliability or completeness, except for the information on the Company and its Group. The Company shall not be held liable for the consequences of decisions made on the basis of or in reliance on the information contained in this Presentation. The information contained in the Presentation has not been independently verified and may be subject to change at any time. The publication of the data contained in the Presentation by the Company does not constitute a breach of the provisions of the law which applies to companies whose shares are listed on

the regulated market, in particular the regulated market operated by the Warsaw Stock Exchange in Poland and NASDAQ OMX Stockholm in Sweden. The information contained herein has been published by the Company in its current and periodic reports. or constitutes a supplement thereto which is not required to be published by the Company in order to comply with the Company's reporting requirements as a listed company.

Under no circumstances should information contained in this Presentation be construed as the explicit or implicit submission of a representation, or warranty of any type by the Company or by persons acting on its behalf. Furthermore, neither the Company nor any person acting on its behalf shall be held liable in any respect for any damage which may arise as a result of negligence or for any other cause as a result of the use of this Presentation or any information contained in it, or for damage which may otherwise arise in connection with information constituting a part of this Presentation.

The Company is not obliged to publish updates and amendments to the information, data and representations contained in this Presentation as a result of a change of the Company's strategy or intentions, or the

appearance of unexpected facts or circumstances which affect such strategy or intentions of the Company, unless such an obligation arises from the provisions of law.

This Presentation contains information on the paper industry. With the exception of information which has been indicated as information originating from third parties from a specified source. It is presumed that estimates, assessments, corrections and opinions are based on reasonable grounds and that the market information which has been prepared duly reflects the situation of the industry on the markets on which the Company conducts business. However, there

is no certainty that the estimates. assessments, corrections and opinions are the most appropriate basis for drawing conclusions on the market information or that market information taken from other sources may not differ significantly from the market information contained in this Presentation.

The Company would like to point out to the readers of this Presentation that the only reliable source of data on Arctic Paper's financial results, forecasts and events, as well as the Company's indicators, is the current and periodic reports submitted by the Company in compliance with reporting requirements under Polish and Swedish law.

THIS PRESENTATION **CONTAINS PRELIMINARY FINANCIAL** RESULTS FOR Q4 2023.

information indicated as originating from a specified source, the market information referred to above has been prepared on the basis of data received from third parties who are named in this Presentation and contains estimates, assessments, corrections and opinions based on the Company's experience and knowledge of the sector in which it conducts business. Because the market information referred to above may have been partially prepared with the use of estimates, assessments, corrections and opinions, and has not been verified by independent entities, to a certain extent, this information is of a subjective nature, with the exception of the

# Agenda

| 1 | Paper     | 4 | Energy                |  |  |
|---|-----------|---|-----------------------|--|--|
| 2 | Pulp      | 5 | Financial performance |  |  |
| 3 | Packaging | 6 | Focus                 |  |  |

## **SUMMARY PRELIMINARY Q4 2023**

Arctic Paper Group Q4 2023 vs. Q4 2022

| Net sales<br>(PLN mn)  |                      |
|------------------------|----------------------|
| <b>825.9</b> (Q4 2023) | 1 085.1<br>(Q4 2022) |

| EBITDA<br>(PLN mn)    |                    |
|-----------------------|--------------------|
| <b>96.3</b> (Q4 2023) | 140.0<br>(Q4 2022) |



| ROCE*                  |                    |
|------------------------|--------------------|
| <b>17.3%</b> (Q4 2023) | 34.4%<br>(Q4 2022) |
|                        |                    |

| Paper/Pulp EBITDA<br>(PLN mn) |                     |  |  |  |  |
|-------------------------------|---------------------|--|--|--|--|
| <b>120/-24</b> (Q4 2023)      | 122/18<br>(Q4 2022) |  |  |  |  |

| Net debt/EB                 | ITDA*                    |
|-----------------------------|--------------------------|
| <b>-0.73x</b> (EOP Q4 2023) | - 0.28x<br>(EOP Q4 2022) |

| Paper sales<br>volume   |  |                     |  |  |  |
|-------------------------|--|---------------------|--|--|--|
| <b>113k t</b> (Q4 2023) |  | 117k t<br>(Q4 2022) |  |  |  |

| Pulp sales<br>volume   |                    |
|------------------------|--------------------|
| <b>85k t</b> (Q4 2023) | 87k t<br>(Q4 2022) |

<sup>\*</sup> last 12 months

## **SUMMARY PRELIMINARY YTD DEC 2023**

Arctic Paper Group YTD DEC 2023 vs. YTD DEC 2022

685/289

(YTD DEC

2022)

-0.73x

2023)

(EOP DEC

- 0.28x

2022)

(EOP DEC

| Net sales<br>(PLN mn)                       | EBITDA<br>(PLN mn)                      | Operating CF                            | ROCE*                            |
|---|---|---|----------------------------------|
| <b>3 549.2</b> 4 894.3 (YTD DEC 2023) 2022) | <b>475.3</b> 974.0 (YTD DEC 2023) 2022) | <b>473.3</b> 607.4 (YTD DEC 2023) 2022) | 17.3% 34.4% (YTD DEC 2023) 2022) |
| Paper/Pulp EBITDA<br>(PLN mn)               | Net debt/EBITDA*                        | Paper sales<br>volume                   | Pulp sales<br>volume             |

376/99

2023)

(YTD DEC

432k t

2023)

(YTD DEC

616k t

2022)

(YTD DEC

357k t

(YTD DEC

2023)

388k t

2022)

(YTD DEC

<sup>\*</sup> last 12 months



## MARKET DATA

Fine paper average market prices

#### **DEC 2023 COMPARED TO SEP 2023**

UWF average price change **0,0%** CWF average price change **0,0%** 

#### **DEC 2023 COMPARED TO DEC 2022**

UWF average price change - 9,8% CWF average price change -12,2%

#### **GRAPHIC FINE PAPER PRICES – GERMAN MARKET**



Source: Arctic Paper based on RISI data.

## **OPERATING DATA**

Average Q4 2023 use of production capacity: 70%

4% HIGHER THAN IN Q3 2023 15% LESS THAN IN Q4 2022

Q4 2023 total sales volume: 113k tons

4,5% HIGHER THAN IN Q3 2023 3,5% LESS THAN IN Q4 2022

#### PRODUCTION CAPACITY FOR ARCTIC PAPER MILLS





#### PAPER SALES VOLUME



## **OPERATING DATA**

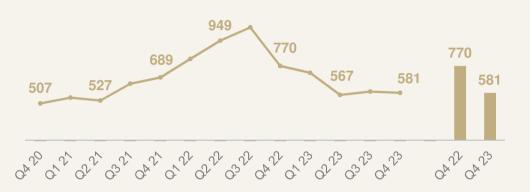
Total revenue Q4 2023 (PLN 581mn)

**DECREASED BY 1,5% COMPARED TO Q3 2023** 

Average price Q4 2023 (PLN 5.14k)

**DECREASED BY 6% COMPARED TO AVERAGE IN Q3 2023** 

#### PAPER SALES REVENUE (PLN mn)



#### PAPER SALES REVENUE PER TONNE (PLN k)\*



<sup>\*</sup> price chart includes impact of fx fluctuations, product mix and market mix

## **PRODUCTS**

**AMBER** 



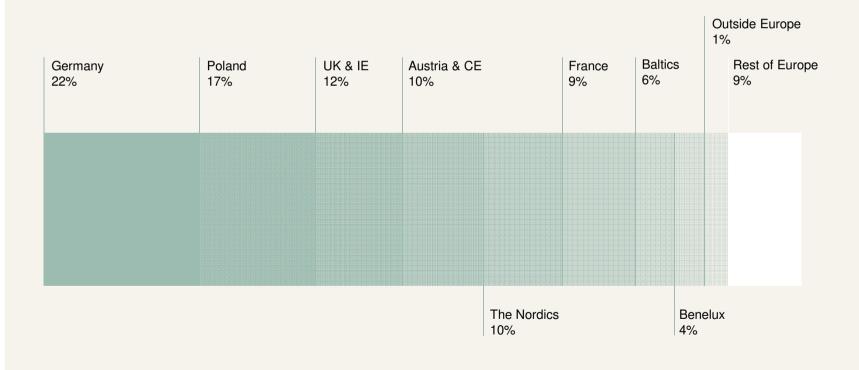
**MUNKEN** 

ADVANCED OFFSET **PRODUCTION** IN HEART OF EUROPE MOST COMPLETE MATT COATED PAPER ASSORTMENT **BIGGEST UNCOATED DESIGN BRAND** 

- Top 3 brands in revenue share
- No 1 in European High Quality Bookpaper Sales
- No 1 in European Design Paper Sales

# **PRODUCTS**

Geographical split of sales



## **CLIENT STRUCTURE**

Market segments/products portfolio/target grups

# **BUYING CUSTOMERS Printing Houses**

Clients who purchase the Group's paper products directly.

#### **Merchants**

Direct customers who purchase, stock and distribute the Group's paper for resale to other users.

#### **Publishers**

Direct and indirect customers, who uses the Group's paper products for use in their publication activities, i.e., Random House, Bonniers, Hachette, Holtzbrinck, etc.



# NON-BUYING CUSTOMERS Brand Owners

Predominantly indirect customers, who use our products, i.e., Deutsche Bank, Karl Lagerfeld, Kenzo, L'Oreal, Louis Vuitton, Nike, Mercedes Benz, etc.

#### **Creatives**

Predominantly indirect customers but are of significant importance in requiring and recommending our products to end users.



## MARKET DATA

Pulp - European pulp prices

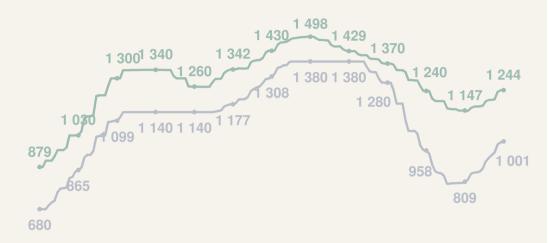
#### **AVERAGE PRICE Q4 2023 COMPARED TO Q4 2022**

NBSK (long fiber): **8% lower** BHKP (short fiber): **34% lower** 

#### **AVERAGE PRICE Q4 2023 COMPARED TO Q3 2023**

NBSK (long fiber): 1% higher BHKP (short fiber): 9% higher

#### PULP PIX INDEXES EUROPE (USD PER TONNE)





Source: Arctic Paper based on Foex data

## **OPERATING DATA**

Pulp production & deliveries

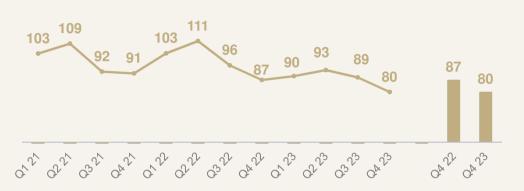
Q4 2023 total production: 80k tons

10% LOWER THAN IN Q3 2023 8% LOWER THAN IN Q4 2022

Q4 2023 total deliveries: 85k tons

17% LOWER THAN IN Q3 2023 2% LOWER THAN IN Q4 2022

#### **PULP PRODUCTION (1,000 TONNE)**



#### **PULP DELIVERIES (1,000 TONNE)**



## **OPERATING DATA**

Revenue and prices

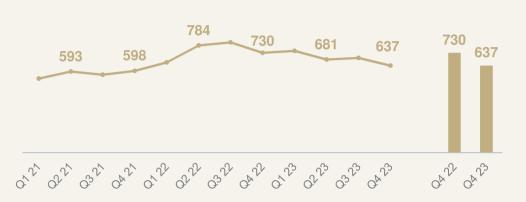
Total revenue Q4 2023 (SEK 637mn)

**DECREASED BY 13% COMPARED TO Q4 2022** 

Average price in Q4 2023 (SEK 7.5k per tonne)

**DECREASED BY 11% COMPARED TO Q4 2022** 

#### PULP SALES REVENUE (SEK mn)



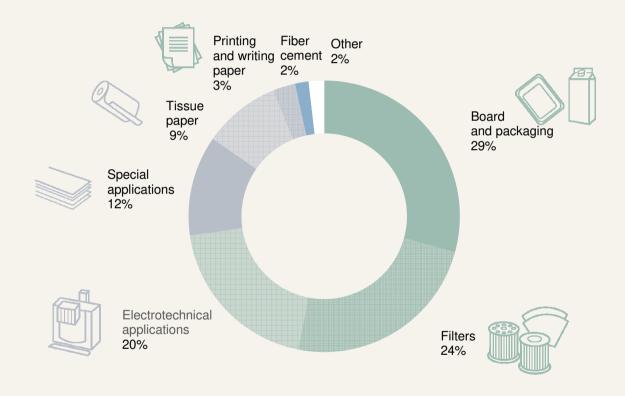
#### PULP SALES REVENUE PER TONNE (SEK)





## PULP - REPLACEMENT MATERIAL FOR PLASTIC

Pulp Sales (Rottneros) by application 2023





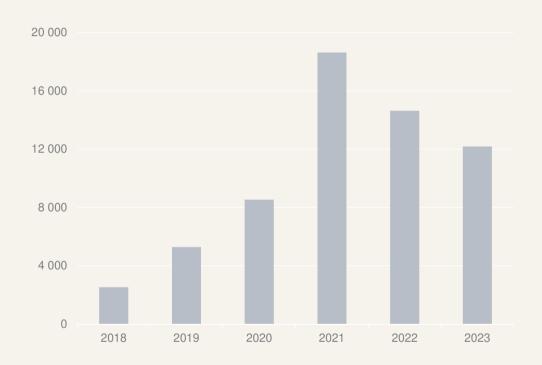
## **DEVELOPMENT**

#### **PACKAGING PAPERS:**

Munken Kraft
Uncoated packaging paper

**G-Flexmatt**Coated packaging paper

#### PACKAGING PAPER SALES DEVELOPMENT (t)





# ARCTIC PAPER GROUP POWER PROJECTS

#### **MUNKEDAL**

- Hydro power plant
- Flexible multifuel boiler plant
- LNG power plant
- Swedish national grid

#### **GRYCKSBO**

- Biomass power plant
- Swedish national grid

#### **KOSTRZYN**

- Local natural gas power plant
- Solar park
- Plus supply to Polish national grid



21 Q4 2023 www.arcticpaper.com

## **KOSTRZYN SOLAR FARM**

- 17 MW
- Start up June 2024
- Next phase under preparation 2025





# EBITDA EVOLUTION 2016 – 2023 (PLN mn)

Effective hedging of both segments – to stabilize financial results

Q4 2023 EBITDA PLN 96.3mn

PLN 44mn LOWER THAN Q4 2022 PLN 28mn LOWER THAN Q3 2023



■ Paper Segment ■ Pulp Segment

\* rolling 12 months

# EBITDA MARGIN BY SEGMENT 2015 – 2023

|              | 2015 | 2016 | 2017 | 2018 | 2019 | 2020 | 2021 | 2022 | 2023 |
|--------------|------|------|------|------|------|------|------|------|------|
|              |      |      |      |      |      |      |      |      |      |
| paper margin | 3%   | 7%   | 6%   | 3%   | 6%   | 12%  | 7%   | 19%  | 15%  |
| pulp margin  | 19%  | 13%  | 13%  | 17%  | 15%  | 5%   | 16%  | 22%  | 10%  |
|              |      |      |      |      |      |      |      |      |      |
| group margin | 7%   | 8%   | 8%   | 7%   | 9%   | 10%  | 10%  | 20%  | 13%  |


## NET DEBT/EBITDA 2019 - 2023



<sup>\*</sup> rolling 12 months



- Uncertain macroeconomic environment
- Optimizing between margins and capacity utilisation
- Continiue on energy projects



## SHARING OUR STORY WITH YOU

HEDGED AGAINST
VOLATILITY
OF PROFITABILITY
& HIGH FLUCTUATION
OF ENERGY

GROWTH IN PACKAGING

INCREASING SHARE OF RENEWABLE AND FOSSIL-FREE ENERGY PREDICTABLE CAPEX AIMED AT CONTINUED IMPROVEMENTS

OWNER
OF BRANDS VALUED
BY CUSTOMERS

ESTABLISHED
POSITION ON THE
MARKET WITH
A HIGH ENTRY
BARRIER

STABLE OWNERSHIP STRUCTURE SUSTAINABLE PRODUCTION PROCESSES

# 4P For Future Arctic

Paper Packaging Pulp Power



