Göran Eklund - CFO Arctic Paper

Arctic Paper S.A. 2017 A future in paper



Disclaimer

Please read the information below carefully

This presentation (the 'Presentation') was prepared by Arctic Paper S.A. (the 'Company') for information purposes only for use by investors, banks and the Company's customers as well as market analysts and under no circumstances may it be treated as a part of an invitation or offer to purchase securities, an invitation to make investments or conduct transactions regarding securities, an inducement to make purchase offers or a recommendation to conclude any transactions, in particular transactions regarding the Company's securities.

The information contained in the Presentation was taken from publicly available sources which the Company believes to be reliable. However, the Company cannot guarantee its reliability or completeness, except for the information on the Company and its Group. The Company shall not be held liable for the consequences of decisions made on the basis of or in reliance on the information contained in this Presentation. The information contained in the Presentation has not been independently verified and may be subject to change at any time. The publication of the data contained in the Presentation by the Company does not constitute a breach of the provisions of the law which apply to companies whose shares are listed on the regulated market, in particular the regulated market operated by the Warsaw Stock Exchange in Poland and NASDAQ OMX Stockholm in Sweden. The information contained herein has been published by the Company in its current and periodic reports, or constitutes a supplement thereto which is not required to be published by the Company in order to comply with the Company's reporting requirements as a listed company.

Under no circumstances should information contained in this Presentation be construed as the explicit or implicit submission of a representation or warranty of any type by the Company or by persons acting on its behalf. Furthermore, neither the Company nor any person acting on its behalf shall be held liable in any respect for any damage which may arise as a result of negligence or for any other cause as a result of the use of this Presentation or any information contained in it, or for damage which may otherwise arise in connection with information constituting a part of this Presentation.

The Company is not obliged to publish updates and amendments to the information, data and representations contained in this Presentation as a result of a change of the Company's strategy or intentions or the appearance of unexpected facts or circumstances which affect such strategy or intentions of the Company, unless such an obligation arises from the provisions of law.

This Presentation contains information on the paper industry. With the exception of information indicated as originating from a specified source, the market information referred to above has been prepared on the basis of data received from third parties who are named in this Presentation and contains estimates, assessments, corrections and opinions based on the Company's experience and knowledge of the sector in which it conducts business. Because the market information referred to above may have been partially prepared with the use of estimates, assessments, corrections and opinions and has not been verified by independent entities, to a certain extent, this information is of a subjective nature, with the exception of the information which has been indicated as information originating from third parties from a specified source. It is presumed that estimates, assessments, corrections and opinions are based on reasonable grounds and that the market information which has been prepared duly reflects the situation of the industry on the markets on which the Company conducts business. However, there is no certainty that the estimates, assessments, corrections and opinions are the most appropriate basis for drawing conclusions on the market information or that market information taken from other sources may not differ significantly from the market information contained in this Presentation.

The Company would like to point out to the readers of this Presentation that the only reliable source of data on Arctic Paper's financial results, forecasts and events, as well as the Company's indicators, is the current and periodic reports submitted by the Company in compliance with reporting requirements under Polish and Swedish law.

This Presentation should be read together with the 2017 consolidated and standalone report and report for the Q4 of 2017.

arcticpaper.com

Content

- 1. 2017 in brief
- 2. New strategy
- 3. Market environment
- 4. Operations and financial results
- 5. Summary

2017 in brief

Important events

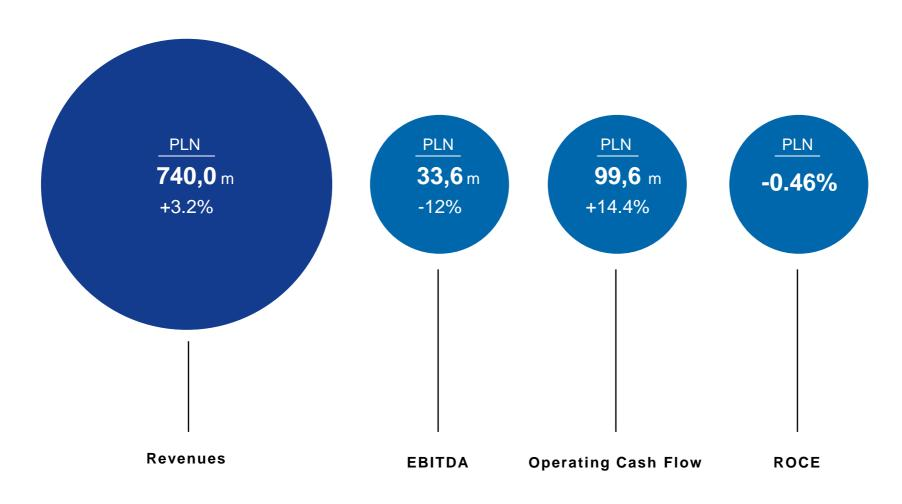
2017

- Developed new strategy
- Decision to increase capacity in APK
- Continued high pulp prices
- New CFO

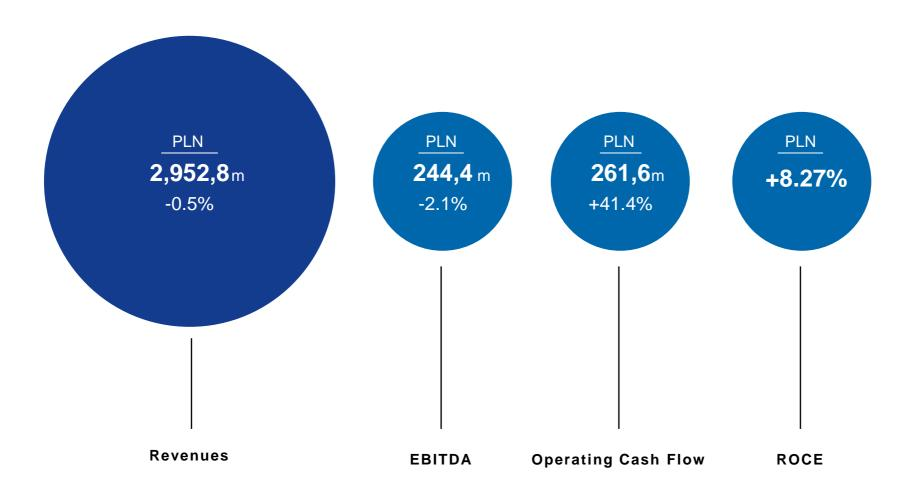
2018

- Implementation of new strategy
- Decision to invest in hydro power in APM

Financial Summary Q4: A strong final quarter of 2017 Arctic Paper Group Q4 2017 vs. Q4 2016



Financial Summary 2017: Stable results in a tough market Arctic Paper Group FY, 2017 vs. FY, 2016





The Management Board proposes a dividend of PLN 0.2 per share



New strategy - A future in paper

Our vision

Turning ideas into experiences.












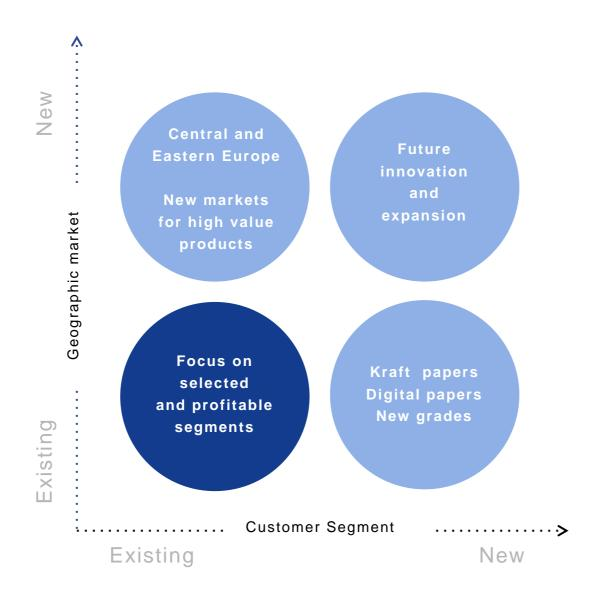


A future in paper – The new strategic agenda 2022

Strategic initiatives



We go for growth




We focus on innovation

Improved service offer

Develop new grades and surfaces

Optimize the R&D organization



We build on our brands

Premium Brands

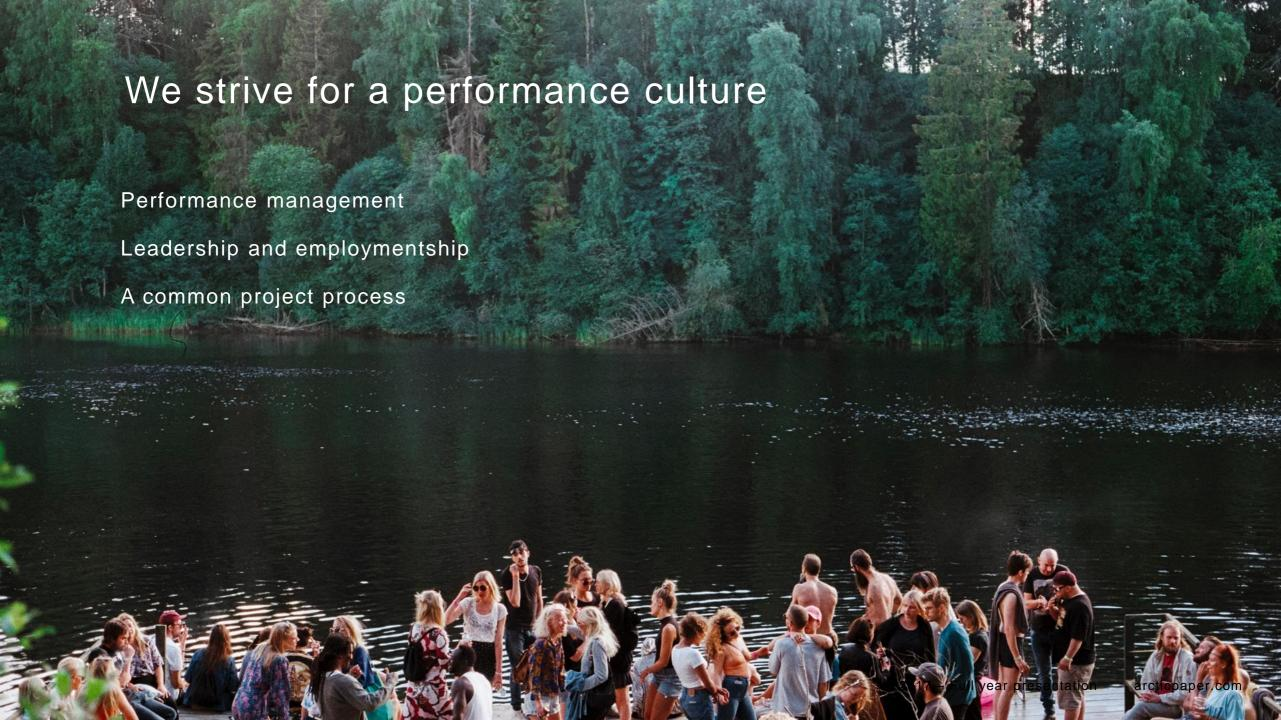
Brands Munken Arctic Volume Amber G-Print Arctic Munken Arctic Arctic Amber

Building strong brands = higher profit per tonne









We care for people and the environment

Zero injuries

Setting KPI:s for progress



Market environment

Fine paper prices are increasing

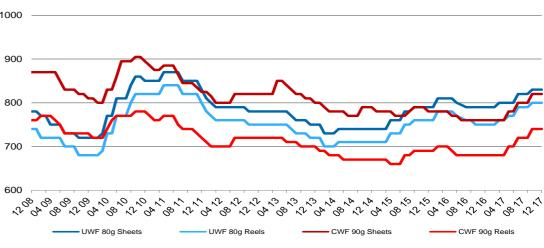
DEC 2017 compared to SEP 2017

- UWF segment average price change +2.1%
- CWF segment average price change +2.1%

DEC 2017 compared to DEC 2016

- UWF segment average price change +8.3%
- CWF segment average price change +9.4%

Graphic fine paper prices - German market



Source: Arctic Paper based on RISI data.

Change in price for graphic paper in EUR - Western Europe

	12 17 vs. 09 17			12 17 vs. 12 16		
	Minimum price	Average price	Maximum price	Minimum price	Average price	Maximum price
UWF	2.1%	2.1%	2.0%	8.4%	8.3%	8.6%
CWF	1.7%	2.1%	2.5%	9.5%	9.4%	9.8%

Source: Arctic Paper based on RISI data

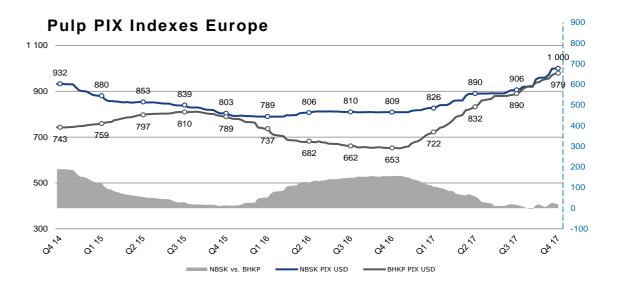
Pulp prices remains a challenge

Average price Q4 2017 compared to Q4 2016

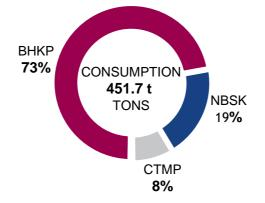
- NBSK (long fibre): 17.8% higher
- BHKP (short fibre): 43.7% higher

Average price Q4 2017 compared to Q3 2017

- NBSK (long fibre): 6.6% higher
- BHKP (short fibre): 7.8% higher



Arctic Paper YTD DEC 2017 Structure of pulp consumption



Currency exchange rates

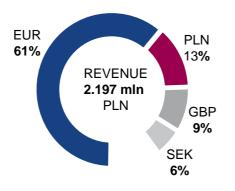
Average exchange rate Q4 2017 compared to Q3 2017

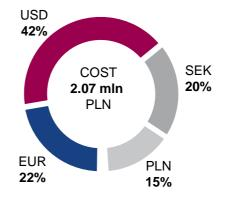
- EUR/PLN -0.6%
- EUR/SEK +2.4%
- EUR/USD +0.2%

Average exchange rate Q4 2017 compared to Q4 2016

- EUR/PLN -3.3%
- EUR/SEK +0.4%
- EUR/USD +9.1%

Arctic Paper YTD 2017 Revenue and costs structure











Operations and financial results

Stable output from production

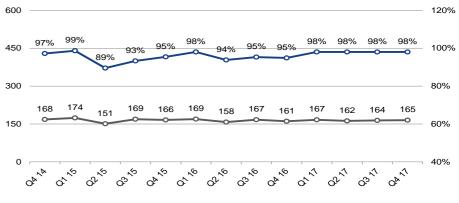
Average 2017 use of budget production capacity: 98%

• 2.0% higher than in 2016

2017 total production volume: 663k tonne

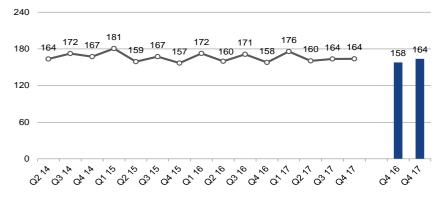
• 0.3% higher than in 2016

Production and use of production capacity for all paper mills*



^{*} AP Mochenwangen excluded from sales revenue

Paper sales volume*

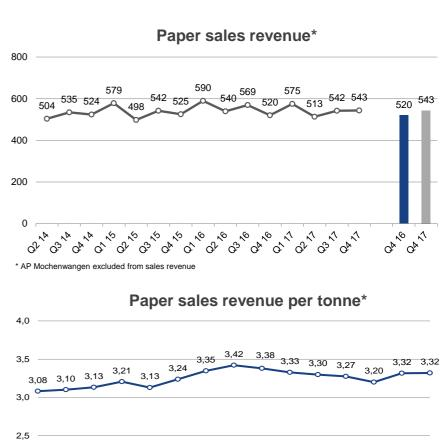


^{*} AP Mochenwangen excluded from revenue per tonne.

Paper sales revenue and revenue per tonne

Total 2017 (PLN 2,174m) down 2.1% compared to 2016

Average 2017 (PLN 3,28k) decreased by 2.4% compared to average in 2016



* AP Mochenwangen excluded from revenue per tonne.

Key consolidated figures

- YTD DEC 2017 total revenues down -0.5% compared to YTD DEC 2016 (-2.1% paper segment, +4.2% pulp segment revenue)
- YTD DEC 2017 EBITDA down by PLN 5,2m compared to YTD DEC 2016 (131m PLN paper segment: -17,1m PLN; 113,4m PLN pulp segment: +11,9m PLN)
- YTD DEC 2017 Net result from continuing operations: -3,7m PLN compared to YTD DEC 2016 (26m PLN paper segment: -8,1m PLN, 44m PLN pulp segment: +4,3m PLN)
- CAPEX on the level of 181,4m PLN (73,8m PLN paper segment: +24,9m PLN; 107,7 PLN pulp segment: -20,6m PLN)
- Cash on the level of 241.4m PLN (103m PLN paper segment: -19,6m PLN; 138,3m PLN pulp segment: +130,9m PLN)
- Net debt on the level of 207,7m PLN vs 257,4 PLN in DEC 2016

Q4 2017 EBIT Arctic Paper (excluding Rottneros)

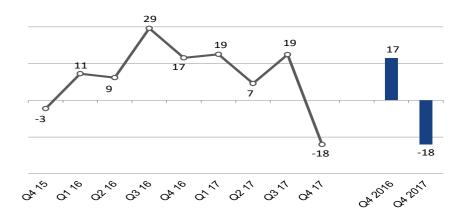
Q4 2017 operating result -18m PLN

- -36,7m PLN less than Q3 2017
- -35,3m PLN less than Q4 2016

+3 -31 +19 30 20 +17 10 -0,5 -1 -2 -18

Q4 operating result Bridge

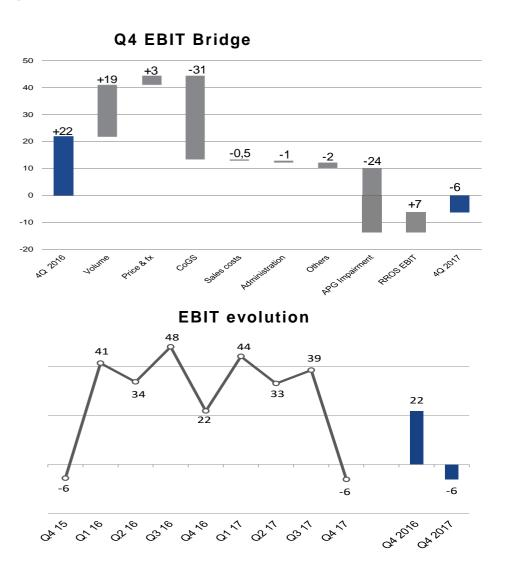
EBIT evolution



Q4 2017 EBIT Arctic Paper Group – total

Q4 2017 EBIT -6m PLN

- -44.6m PLN less than Q3 2017
- -8m PLN less than Q4 2016



Overview of Q4 2017

Market environment

- Still unfavourable pulp prices development in Q4 2017 for paper segment, BHKP, short fibre average Q4 2017 +43.7% and NBSK, long fibre average Q4 2017 +17.8% if compared to Q4 2016, accordingly BHKP +7.8% and NBSK +6.6% if compared average Q4 2017 to Q3 2017;
- The EUR/USD exchange rate on more favourable for paper segment level in Q4 2017;
- Fine paper prices slightly up in Q4 2017;

Arctic Paper Group

- Continued high pulp prices affected the result of the period Q4 2017;
- EBITDA for Q4 2017 without Rottneros was 26,3m PLN vs. 38,8m PLN in Q4 2016;
- EBITDA for Q4 2017 of Arctic Paper Group with Rottneros was 31,4m PLN vs. 38,4m PLN in Q4 2016 (paper segment down by 12,5m PLN, pulp segment up by +4,6 m PLN)
- The Management Board propose a dividend of PLN 0.2 per share

Summary



Summary

- Capacity increase in Kostrzyn
- Investing in hydro power in Munkedal
- New strategy A future in paper
- Financial target 10% EBIT

Thank you

