
Q4 21/02/2022

FINANCIAL RESULTS PRELIMINARY Q4 2022



DISCLAIMER

Please read the information below carefully




The information contained in the Presentation was taken from publicly available sources which the Company believes to be reliable. However, the Company cannot guarantee its reliability or completeness, except for the information on the Company and its Group. The Company shall not be held liable for the consequences of decisions made on the basis of or in reliance on the information contained in this Presentation. The information contained in the Presentation has not been independently verified and may be subject to change at any time. The publication of the data contained in the Presentation by the Company does not constitute a breach of the provisions of the law which applies to companies whose shares are listed on

the regulated market, in particular the regulated market operated by the Warsaw Stock Exchange in Poland and NASDAQ OMX Stockholm in Sweden. The information contained herein has been published by the Company in its current and periodic reports, or constitutes a supplement thereto which is not required to be published by the Company in order to comply with the Company's reporting requirements as a listed company.

Under no circumstances should information contained in this Presentation be construed as the explicit or implicit submission of a representation, or warranty of any type by the Company or by persons acting on its behalf. Furthermore, neither the Company nor any person acting on its behalf shall be held liable in any respect for any damage which may arise as a result of negligence or for any other cause as a result of the use of this Presentation or any information contained in it, or for damage which may otherwise arise in connection with information constituting a part of this Presentation.

The Company is not obliged to publish updates and amendments to the information, data and representations contained in this Presentation as a result of a change of the Company's strategy or intentions, or the



obligation arises from the provisions of law.

This Presentation contains information on the paper industry. With the exception of information indicated as originating from a specified source, the market information referred to above has been prepared on the basis of data received from third parties who are named in this Presentation and contains estimates, assessments, corrections and opinions based on the Company's experience and knowledge of the sector in which it conducts business. Because the market information referred to above may have been partially prepared with the use of estimates, assessments, corrections and opinions, and has not been verified by independent entities, to a certain extent, this information is of a subjective nature, with the exception of the information which has been indicated as information originating from third parties from a specified source. It is presumed that estimates, assessments, corrections and opinions are based on reasonable grounds and that the market information which has been prepared duly reflects the situation of the industry on the markets on which the Company conducts business. However, there

is no certainty that the estimates, assessments, corrections and opinions are the most appropriate basis for drawing conclusions on the market information or that market information taken from other sources may not differ significantly from the market information contained in this Presentation.

The Company would like to point out to the readers of this Presentation that the only reliable source of data on Arctic Paper's financial results, forecasts and events, as well as the Company's indicators, is the current and periodic reports submitted by the Company in compliance with reporting requirements under Polish and Swedish law.

THIS PRESENTATION CONTAINS FINANCIAL RESULTS FOR Q4 2022.

2 Q4 2022 arcticpapergroup.com

AGENDA

PRESENTERS:

Michał Jarczyński / CEO Arctic Paper Göran Eklund / CFO Arctic Paper

Summary preliminary Q4 2022

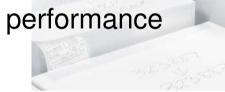
Paper



Packaging



Financial



Pulp



Power



Focus



SUMMARY PRELIMINARY Q4 2022

Arctic Paper Group Q4 2022 vs. Q4 2021

Net sales (PLN mn)	
1 085.1 (Q4 2022)	953.5 (Q4 2021)

EBITDA (PLN mn)	
140.0 (Q4 2022)	69.2 (Q4 2021)

Operating CF (PLN mn)		
126.0 (Q4 2022)	133.0 (Q4 2021)	

34.4% (Q4 2022)	14.7% (Q4 2021)
Pulp sales volume	

ROCE*

Paper/Pulp EE	BITDA
122/18 (Q4 2022)	31/38 (Q4 2021)

Net debt/EBITDA* (PLN mn)		
-0.28x (EOP Q4 2022)	0.36x (EOP Q4 2021)	

117k t (Q4 2022)	168k t (Q4 2021)
(QTZOLL)	(412021)

Paper sales

volume

volume	
87k t (Q4 2022)	96k t (Q4 2021)

^{*} rolling 12 months

SUMMARY PRELIMINARY YTD DEC 2022

Arctic Paper Group YTD DEC 2022 vs. YTD DEC 2021

Net sales (PLN mn)	EBITDA (PLN mn)	Operating CF (PLN mn)	ROCE*
4 894.3 (YTD DEC (YTD DEC 2022) 2021)	974.0 327.8 (YTD DEC 2022) 2021)	607.4 238.2 (YTD DEC (YTD DEC 2022) 2021)	34.4% (YTD DEC 2022)
Paper/Pulp EBITDA	Net debt/EBITDA*	Paper sales	Pulp sale

(PLN mn)	
685/289	160/168

685/289 160/168 (YTD DEC (YTD DEC 2022) 2021) **-0.28x** 0.36x (EOP DEC (DEC SEP 2022) 2021)

Paper sales volume

616k t 645k t (YDT DEC 2022) 2021)

Pulp sales volume

388k t 403k t (YTD DEC 2022) 403k t

14.7% (YTD DEC 2021)

Net debt/EBITDA*
(PLN mn)

^{*} rolling 12 months



MARKET DATA

Fine paper average market prices

DEC 2022 COMPARED TO SEP 2022

UWF average price change +0,1% CWF average price change +0,0%

DEC 2022 COMPARED TO DEC 2021

UWF average price change +37% CWF average price change +53%

GRAPHIC FINE PAPER PRICES – GERMAN MARKET



Source: Arctic Paper based on RISI data.

OPERATING DATA

Average Q4 2022 use of production capacity: 85%

11% LESS THAN IN Q3 2022 14% LESS THAN IN Q4 2021

Q4 2022 total sales volume: 117k tons

31% LESS THAN IN Q3 2022 30% LESS THAN IN Q4 2021

PRODUCTION CAPACITY FOR ARCTIC PAPER MILLS





PAPER SALES VOLUME



OPERATING DATA

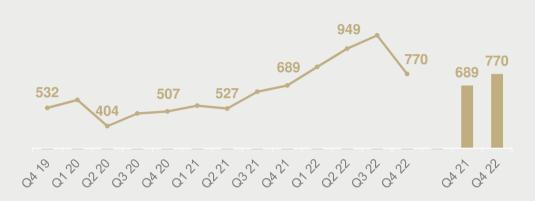
Total revenue Q4 2022 (PLN 770mn)

INCREASED BY 12% COMPARED TO Q4 2021

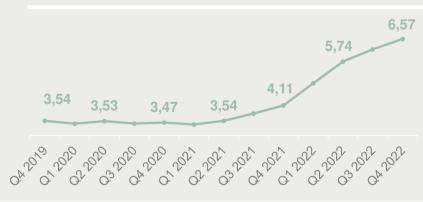
Average price Q4 2022 (PLN 6.57k)

INCREASED BY 60% COMPARED TO AVERAGE IN Q4 2021

PAPER SALES REVENUE (PLN mn)



PAPER SALES REVENUE PER TONNE (PLN k)*



^{*} price chart includes impact of fx fluctuations, product mix and market mix

PRODUCTS

AMBER

G



MUNKEN

ADVANCED OFFSET PRODUCTION IN HEART OF EUROPE

MOST COMPLETE MATT
COATED PAPER ASSORTMENT

BIGGEST UNCOATED DESIGN BRAND

- Top 3 brands in revenue share
- No 1 in European High Quality Bookpaper Sales
- No 1 in European Design Paper Sales

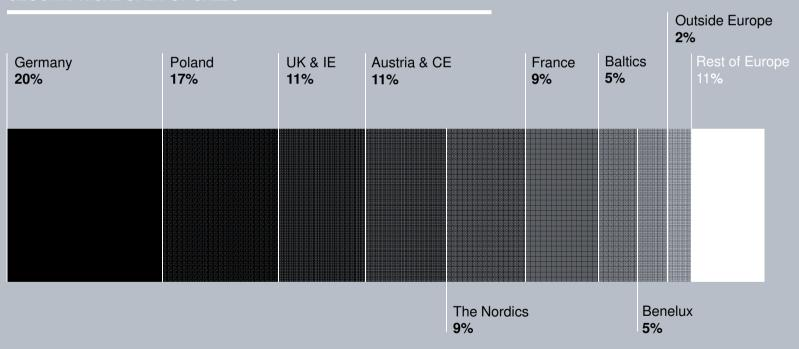
NOVEL PRODUCTS

Arctic Paper develops its packaging line Munken Kraft. New coated product G-Flexmatt launched in Q2 2021.



PRODUCTS

GEOGRAPHICAL SPLIT OF SALES



CLIENT STRUCTURE

Market segments/products portfolio/target groups



Clients who purchase the Group's paper products directly.

Wholesalers

Direct customers who purchase, stock and distribute the Group's paper for resale to other users.

Publishers

Direct and indirect customers, who uses the Group's paper products for use in their publication activities, i.e., Random House, Bonniers, Hachette, Holtzbrinck, etc.






Advertising Industry

Predominantly indirect customers, who use our products, i.e., Deutsche Bank, Karl Lagerfeld, Kenzo, L'Oreal, Louis Vuitton, Nike, Mercedes Benz, etc.

Advertising and Design

Predominantly indirect customers but are of significant importance in requiring and recommending our products to end users.



MARKET DATA

Pulp - European pulp prices


AVERAGE PRICE Q4 2022 COMPARED TO Q4 2021

NBSK (long fiber): **12% higher** BHKP (short fiber): **21% higher**

AVERAGE PRICE Q4 2022 COMPARED TO Q3 2022

NBSK (long fiber): 1% lower BHKP (short fiber): 1% higher

PULP PIX INDEXES EUROPE





Source: Arctic Paper based on Foex data

OPERATING DATA

Pulp production & deliveries

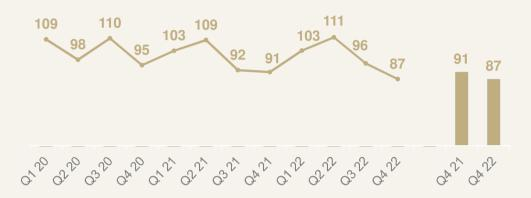
Q4 2022 total production: 87k tons

9% LOWER THAN IN Q3 2022 4% LOWER THAN IN Q4 2021

Q4 2022 total deliveries: 87k tons

9% LOWER THAN IN Q3 2022 9% LOWER THAN IN Q4 2021

PULP PRODUCTION (1,000 TONNE)



PULP DELIVERIES (1,000 TONNE)



OPERATING DATA

Revenue and prices

Total revenue Q4 2022 (SEK 730mn)

INCREASED BY 22% COMPARED TO Q4 2021

Average price in Q4 2022 (SEK 8.4k per tonne)

INCREASED BY 35% COMPARED TO Q4 2021

PULP SALES REVENUE (SEK mn)

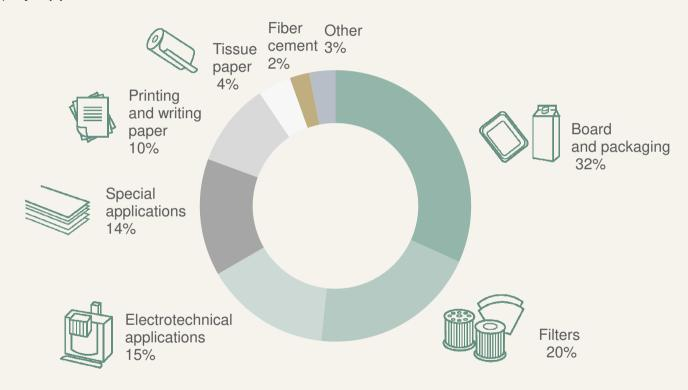


PULP SALES REVENUE PER TONNE (SEK)



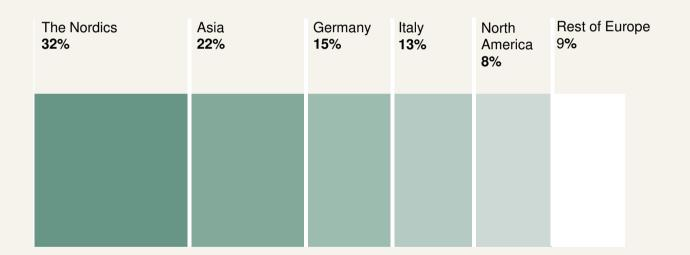
PULP - REPLACEMENT MATERIAL FOR PLASTIC

Pulp Sales (Rottneros) by application 2022



PULP

GEOGRAPHICAL SPLIT OF SALES





DEVELOPMENT

PACKAGING PAPERS:

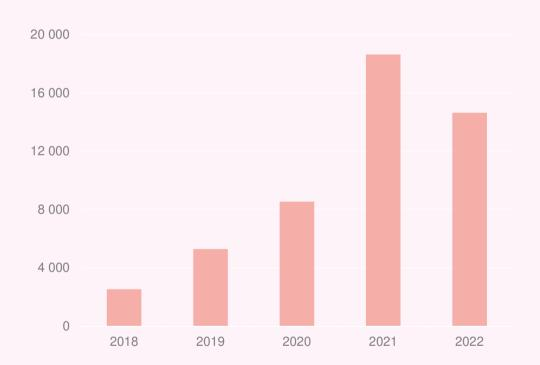
Munken Kraft

Uncoated packaging paper

G-Flexmatt

New coated product G-Flexmatt launched on the market in Q2 2021

PACKAGING PAPER SALES DEVELOPMENT (t)



20 Q4 2022 / PACKAGING arcticpapergroup.com




POWER GENERATION

Hydroelectric power plant in Munkedal produced over 17 GWh of green energy in 2022.

Biomass power plant in Grycksbo produced over 15 GWh of green energy and 200 GWh of green heat in 2022.

Solar farm in Kostrzyn and Grycksbo **produced in 2022 1.4 GWh of green energy.**



The new flexible multifuel boiler in Munkedal went into operation in September.





New PV farms instalations in our mills in Grycksbo and Munkedal.

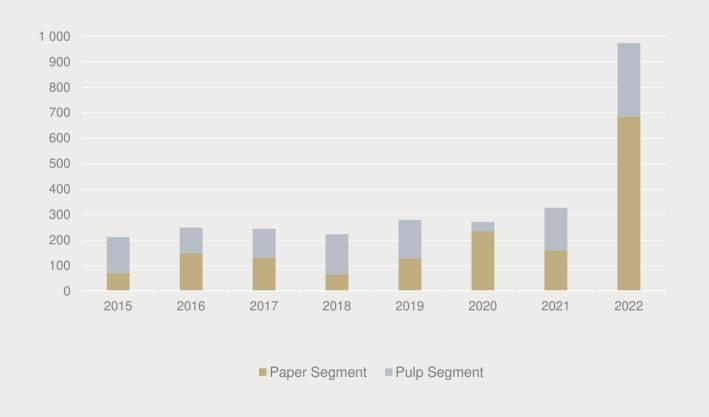


EBITDA EVOLUTION 2015 – 2022 (PLN mn)

Effective hedging of both segments – to stabilize financial results

Q4 2022 EBITDA PLN 140.0mn

PLN 158mn LOWER THAN Q3 2022 PLN 71mn HIGHER THAN Q4 2021

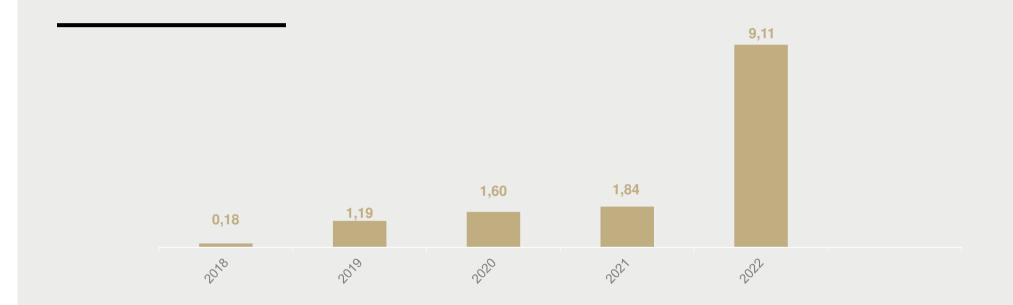


NET DEBT/EBITDA 2018 – 2022




26 Q4 2022 / FINANCIAL PERFORMACNE arcticpapergroup.com


NET PROFIT PER SHARE*



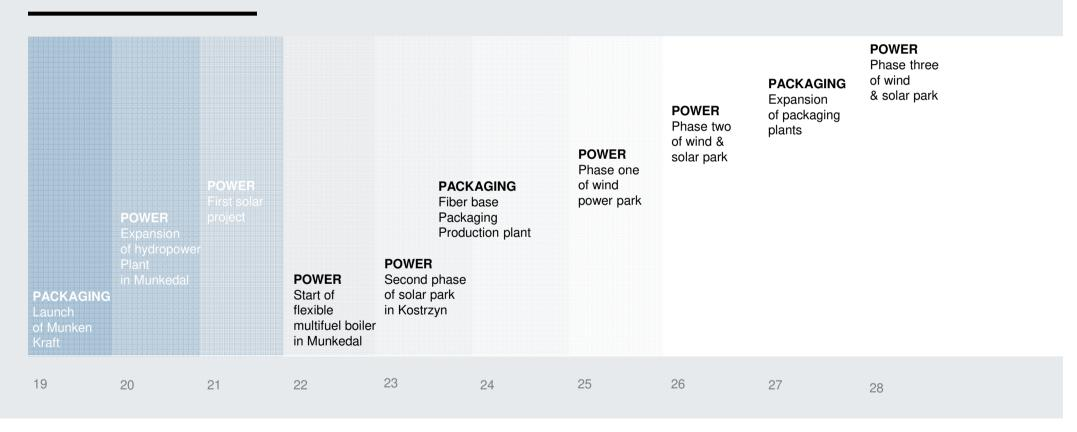
^{*} net profit for the paper segment plus 51% of the net profit for Rottneros divided by the number of shares.



- Uncertain macroeconomic environment, demand can be severely affected by cost inflation, high energy prices and general market conditions
- Focus on margins over volumes to maintain profitability
- The energy projects are running according to plan.
 Several solar energy projects in Poland and Sweden are prepared for execution during 2023
- Management Board will recommend a dividend of PLN 2.7 per share



Milestones ahead



SHARING OUR STORY WITH YOU

Hedged against volatility of profitability & high fluctuation of energy

Growth in packaging

Increasing share of renewable and fossil-free energy

Predictable capex aimed at continued improvements

Owner of brands valued by customers

Established position on the market with a high entry barrier

Stable ownership structure

Sustainable production processes

31 Q4 2022 / FOCUS arcticpapergroup.com

New strategy

4P FOR FUTURE ARCTIC









